

T: (07) 3040 0331 E: in<u>fo@ledtubelighting.com.au</u> W: www.ledtubelighting.com.au

Module LED Flood Light 120W



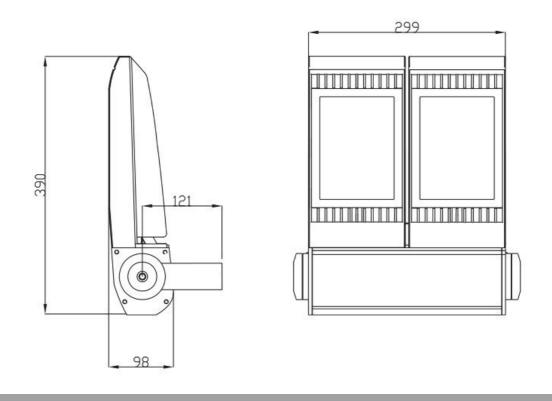
1 Features

- 1 Unlike a traditional LED flood light which has a heat sink on the back of the lamp, our latest model has a special fin type heat sink built into the case. This makes the lamp lighter and provides for superior heat dissipation.
- 2 The LED driver is installed away from the heat sink. This separation of the LED driver creates a lower heat working environment giving the lamp a longer life span.
- 3 IP67
- 4 Beautiful appearance using Philips LEDs with super luminous 120+LM/W.
- 5 A Mean Well LED driver. With 3 year guarantee.

2 Application of the lamp.

For outdoor lighting, such as architecture, industrial area, factory, gym, garden, sea port and so on.

3 Dimensions of the lamp.

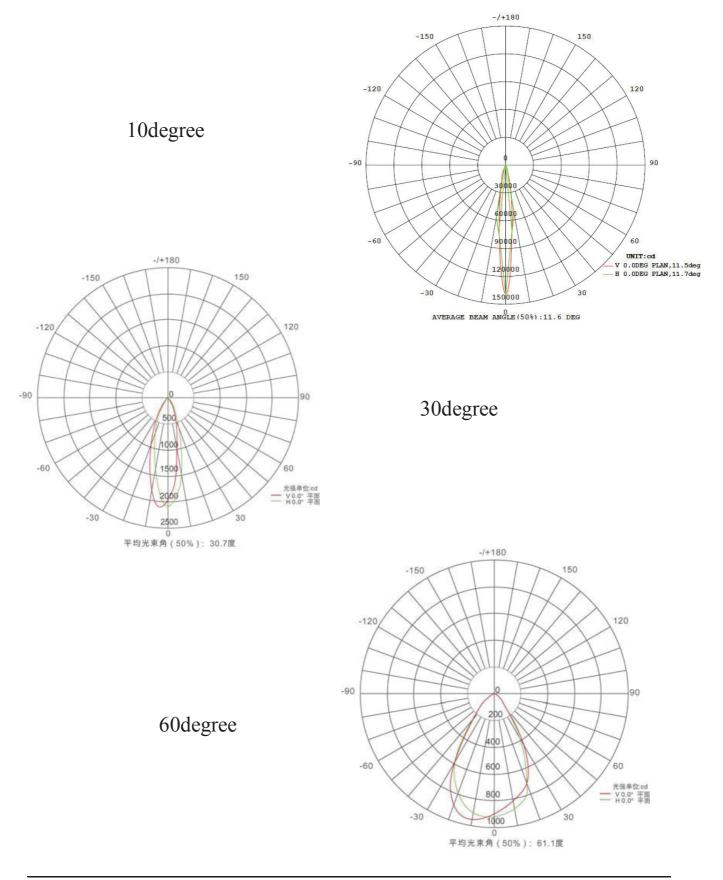


4 Main technical parameters

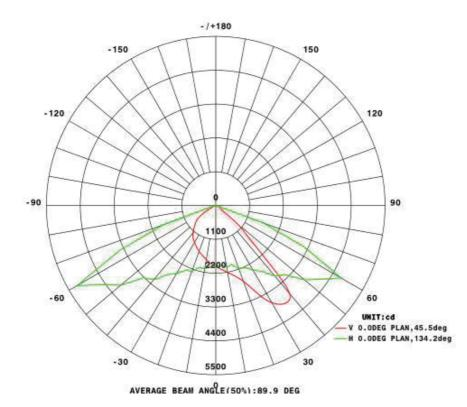
Item No.	ССТ	Ra	Lumens	Input Wattage	Lamp power			
WX-FG-M-120W	5000-5650K	≥70	11500	AC100-277V	130±6 W			
LED: PHILIPS REBEL								
Storage Temperature : $-40 \sim 50^{\circ}$ C								

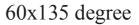


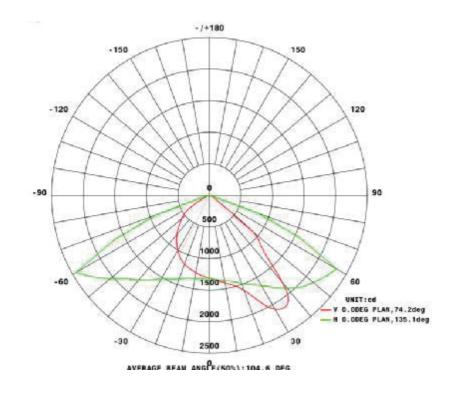
5 Light distribution parameters



LED Tube Lighting Pty. Ltd. ACN 163 405 810 Supplier number E2183



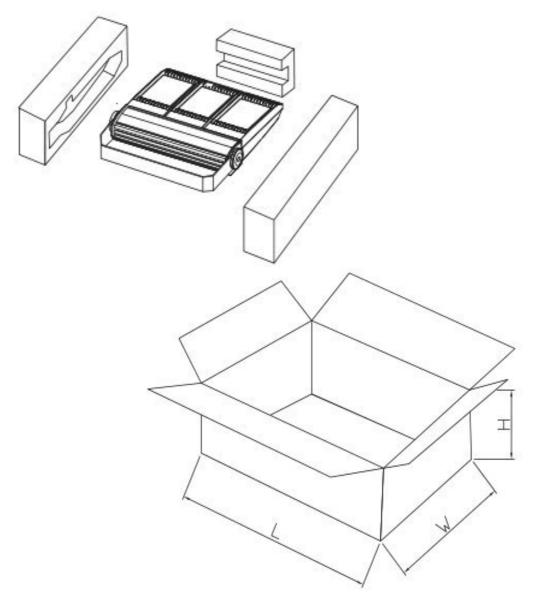




85x135degree



6 Package



Net weight/pc	Gross weight/pc	Carton	Inner box	Quantity/Carton
7.9KG	8.9KG	520*387*165mm	*	1 pc



LED Tube Lighting Pty. Ltd. ACN 163 405 810 Supplier number E2183

7 Instructions for installation

- Cut off the power and make sure the wall can support the weight of the lamp before installing.
- Make sure the lamp is secure and correctly installed.
- Do not use the lamp in any area near flamable fumes or gases.
- Do not cover the lamp.
- Be careful and connect the ground wire.
- Altering the product or installing it incorrectly will void the warranty.

8 Instructions for installation.

